Graphic Template Tower - Sintra Graphics

Mage Area 37.843" W x 94.843" H Sintra Graphic

B1

Image Area
37.843" W x
94.843" H

Sintra Graphic

B2

Image Area
37.843" W x
94.843" H

Sintra Graphic

C
Image Area
37.843" W x
94.843" H
Sintra Graphic

D1

Image Area
37.843" W x
94.843" H

Sintra Graphic

D2

Image Area
37.843" W x
94.843" H

Sintra Graphic

A2
Image Area
37.843" W x
94.843" H
Sintra Graphic

B3

Image Area
37.843" W x
94.843" H

Sintra Graphic

B4

Image Area
37.843" W x
94.843" H

Sintra Graphic

Door (Page 2) D3

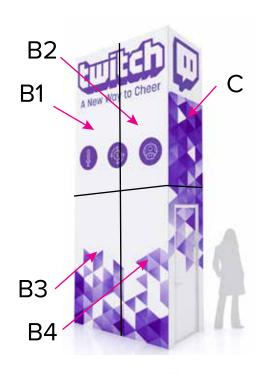
Image Area
37.843" W x
94.843" H

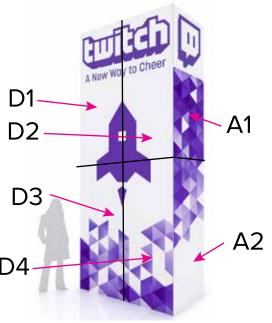
Sintra Graphic

D4

Image Area
37.843" W x
94.843" H

Sintra Graphic



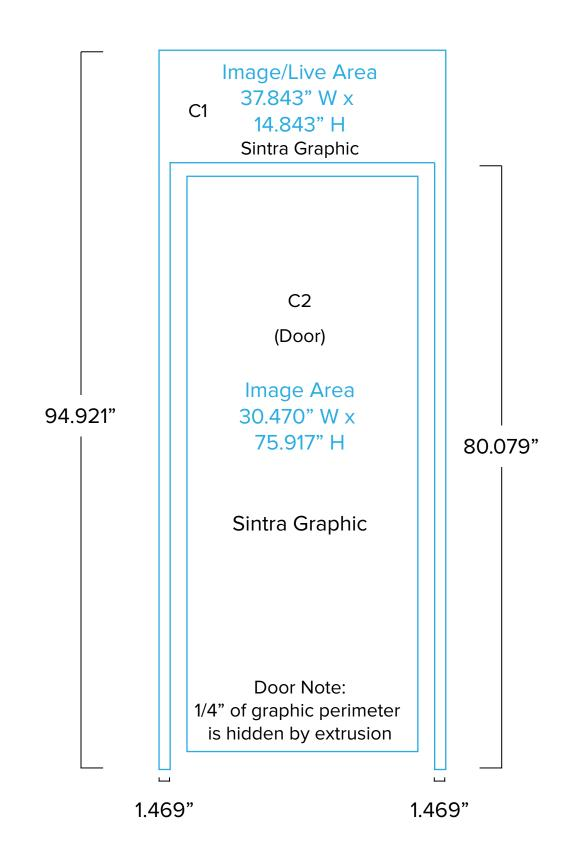


NOTE: All Raster Art (jpg, tiff,psd, png, etc.) must be at least 100 dpi at print size.

Standard kits are often customized. Please check with Customer Service to ensure that this template matches your specific job.

Page 1 4.2019

Graphic Template Tower - Door & Surround Sintra Graphics





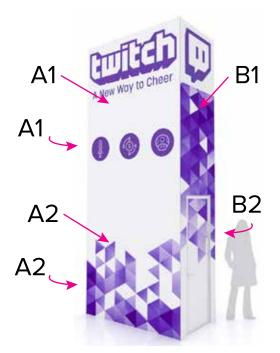
NOTE: All Raster Art (jpg, tiff,psd, png, etc.) must be at least 100 dpi at print size.

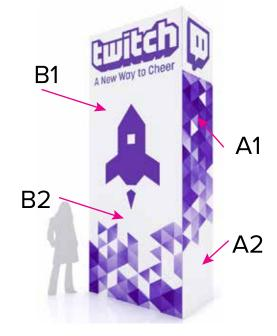
Standard kits are often customized. Please check with Customer Service to ensure that this template matches your specific job.

Page 2 4.2019

Graphic Template Tower - SEG Graphics







NOTE: All Raster Art (jpg, tiff,psd, png, etc.) must be at least 100 dpi at print size.

Standard kits are often customized. Please check with Customer Service to ensure that this template matches your specific job.

Page 3 - 4.2019